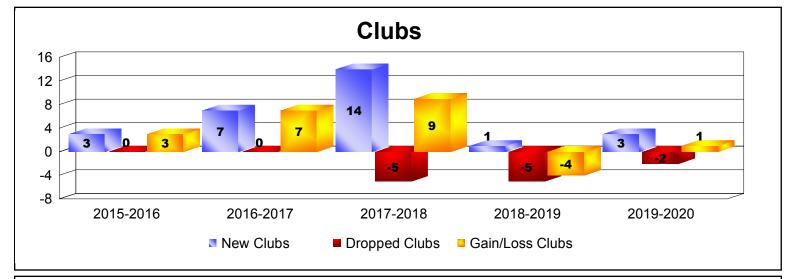
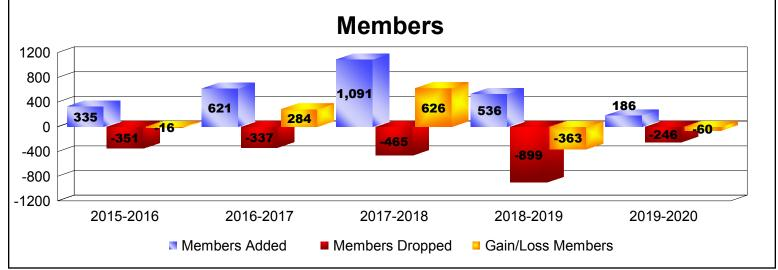
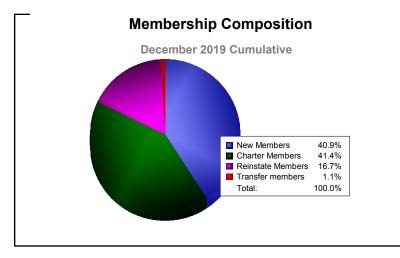
District 318 B

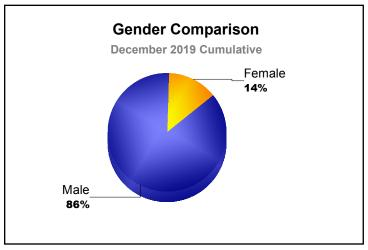
As of December 2019 Cumulative

Year	New Clubs	Dropped Clubs	Gain/ Loss Clubs	New Members	Charter Members	Reinstate Members	Transfer Members	Total Member Added	Total Members Dropped	Gain/ Loss Members
2015-2016	3	0	3	210	91	32	2	335	-351	-16
2016-2017	7	0	7	406	185	29	1	621	-337	284
2017-2018	14	-5	9	642	420	27	2	1091	-465	626
2018-2019	1	-5	-4	204	140	192	0	536	-899	-363
2019-2020	3	-2	1	76	77	31	2	186	-246	-60
Average	6	-2	3	308	183	62	1	554	-460	94









MBR0065 Page 1 of 1 1/6/2020 4:34:15AM